

Director's Report for February 2025 Board Meeting

January 2025

Administration

Prepared by Heather-Marie Montilla, Library Director

Patron Visits: In January, the library had 3,093 visitors.

Adult & Bibliographic Services Report

Prepared by Kara Spizzirri, ABS Department Head

Reference Questions

	In Person	Email/Chat	Total	Phone	TOTAL
Jan-24	122	1 email/6 chat	7	77	206
Feb-24	134	5 email/2 chat	7	52	193
Mar-24	158	1 email/8 chat	9	61	228
Apr-24	115	2 email 15 chat	17	67	199
May-24	129	3 email/7 chat	10	59	198
Jun-24	124	5 email/9 chat	14	53	191
Jul-24	154	2 email/6 chat	8	78	240
Aug-24	146	1 email/5 chat	6	79	231
Sep-24	129	2 email/3 chat	5	67	201
Oct-24	132	3 email/7 chat	10	73	215
Nov-24	92	1 email/3 chat	4	50	146
Dec-24	99	3 email/6 chat	9	54	162
Jan-25	156	2 email/6 chat	8	79	243
Total 13					
months:	1690		114	849	2653

	In Person	Email/Chat	Total	Phone	TOTAL
Jan 24					
v .					
Jan 25	34+		1+	2+	37+
%					
Increase	28%		14%	3%	18%

Director's Report February Trustee Meeting on January 2025



Adult Services Programming

Overall in January, 25 adult programs were offered and 223 patrons attended.

Day	Date	Time	Adult Services Programs	# Patrons
Thursday	1/2/2025	2:00	Yoga	11
Saturday	1/4/2025	10:00	Zumba	18
Tuesday	1/7/2025	6:30	Book Club	5
Wednesday	1/8/2025	11:00	Chair Yoga	14
Wednesday	1/8/2025	2:00	Computer Basics	5
Wednesday	1/8/2025	6:30	Crochet Basics	4
Thursday	1/9/2025	2:00	Yoga	13
Thursday	1/9/2025	6:00	Genealogy Discovery	6
Thursday	1/9/2025	6:30	Canva	1
Saturday	1/11/2025	10:00	Zumba	16
Monday	1/13/2025	1:00	American Job Center	2
Wednesday	1/15/2025	11:00	Chair Yoga	14
Wednesday	1/15/2025	2:00	Computer Basics	5
Thursday	1/16/2025	2:00	Yoga	12
Friday	1/17/2025	3:00	Ebooks & More	1
Saturday	1/18/2025	10:00	Zumba	15
Wednesday	1/22/2025	11:00	Chair Yoga	12
Wednesday	1/22/2025	2:00	Computer Basics	3
Wednesday	1/22/2025	6:30	3 Ways Money Grows	3
Thursday	1/23/2025	2:00	Yoga	12
Saturday	1/25/2025	10:00	Zumba	16
Monday	1/27/2025	6:30	Excel Basics	5
Wednesday	1/29/2025	11:00	Chair Yoga	13
Wednesday	1/29/2025	2:00	Computer Basics	6
Thursday	1/30/2025	2:00	Yoga	11
			Total Attendance	223



Technology Usage Website: 1,142 users visited the website 1,961 times

Computers: 576 patrons

Printing

Black & White	3,250
Color	317
Wireless Printing	834
Total	4,401

Download and Streaming Services

Platform	# Patrons	# New Patrons	Checkouts
Libby	65	11	220
Hoopla	86	10	418
ComicsPlus	1		1
Капору	7		79
Total	159	21	718

CIRCULATION STATISTICS

CIRCULATION STATISTICS	24	JAN	JAN	
	TOTAL	'24	'25	
Materials Loaned by Collection				
Adult Materials	5638	512	399	22% decrease
Juvenile Materials	3835	297	338	14% increase
Teen Materials	501	29	45	55% increase
Total Materials Loaned	9974	838	782	7% decrease
Physical Circulation by Format				
Books	6878	580	609	5% increase
Videos/DVD's	2055	162	131	20% decrease
Audios (including music)	84	4	9	125% increase
Equipment - Hotspots	210	21	0	NA
Magazine/Periodicals	126	14	9	36% decrease
In house Use	155	14	0	NA
Other Formats - Physical	263	23	24	4% increase
Total Physical Circulation	9771	818	782	4% decrease
Electronic Circulation				
Online Circulation (Hoopla, Libby)	7663	659	638	3% decrease
Total Electronic Circulation	7663	659	638	3% decrease
Interlibrary Loans				
Interlibrary Loans Sent	3250	249	320	29% increase
Interlibrary Loans Received	1872	172	152	12% decrease
Total Interlibrary Loans	5122	421	472	12% increase
······································				
Reciprocal Borrowing				
Materials Loaned	188	23	25	9% increase
Total Reciprocal Borrowing	188	23	25	9% increase
Patrons				
Existing Patrons (Not Expired)	5086		5086	
Patrons Added	562	44	33	25% decrease
Patrons Deleted	0	0	0	
Total Patrons	562	44	5068	
Door Count (East & South)	25,440	2,404	3,093	29% increase





Database Usage

	'24	'24	' 25								_			
	J	AVG	J	F	Μ	Α	M	J	J	Α	S	0	N	D
Academic Search	4.5		10											
Premier	15	8	10											
Business Source Premiere	11	7	9											
Consumer Health	11	/	9											
Complete	0	0	0											
Consumer Reports	0	1	3											
Core Collection	0	1	0											
Flipster	11	1	14											
Gale Courses	27	38	21											
HeritageQuest	0	13	26											
History Reference	4	5	3											
Ctr	4	5	5											
Hobbies & Crafts Ref Ctr	0	3	3											
Legal Reference	0	5	5											
Ctr	2	2	7											
Literary Reference			-											
Ctr	28	10	9											
Masterfile														
Complete	27	12	4											
MEDLINE	0	0	0											
Newsbank	0	0												
NoveList Plus	35	10	14											
NoveList Plus K-8	11	6	18											
NuWav Legal														
Documents	7	5	5											
Points of View			-											
Reference Ctr	9	11	3											
ReferenceUSA	0	0	0											
Science Ctr	_													
Reference	0	3	7											
Weiss Financial														
Ratings	4	4	4											
C														
Successful	659	597	638											
Retrieval	039	331	030											
YR/YR 3% decrease														
Use of														
Electronic														
Material	191	154	160											



Youth Services Report

Prepared by Sophia Brown, Youth Services Department Head

Overall, 28 youth programs were offered and 202 patrons attended.

				#
Day	Date	Time	Youth Services Programs	Patrons
Tuesday	1/7/2025	3:30	Drop in Craft- Snowflake	19
Tuesday	1/7/2025	5:30	Harmoni Art	1
Wednesday	1/8/2025	4:30	Ready to a Therapy Dog	*CBP
Thursday	1/9/2025	10:00	Family Storytime	2
Friday	1/10/2025	3:00	Game Day Friday	0
Monday	1/13/2025	4:00	Mindful Monday	0
Tuesday	1/14/2025	3:30	Drop in Craft- Hot Cocoa Cup	10
Wednesday	1/15/2025	4:00	Libby Loves Science	0
Wednesday	1/15/2025	4:30	Teen Cuisine	4
Thursday	1/16/2025	10:00	Family Storytime	6
Thursday	1/16/2025	4:00	Craft like Crazy	4
Saturday	1/18/2025	11:00	Sensory Storytime	0
Tuesday	1/21/2025	3:15	Tutoring	1
Wednesday	1/22/2025	4:00	Comics Plus Wednesday	1
Thursday	1/23/2025	10:00	Family Storytime	8
Monday	1/27/2025	4:00	Treat Yo'self	0
Monday	1/27/2025	4:00	MLK Monday Movie Marathon	0
Tuesday	1/28/2025	3:15	Tutoring	6
Tuesday	1/28/2025	3:30	Drop-in Craft- Bear	18
Wednesday	1/29/2025	4:00	Lunar New Year Celebration	7
Thursday	1/30/2025	10:00	Family Storytime	3
Thursday	1/30/2025	3:00	Tutoring	3
	1/7/2025		Storytime with Little Achievers	8
January	1/1-1/31	N/A	Youth Scavenger Hunt	45
January	1/1-1/31	N/A	Coloring	15
January	1/1-1/31	N/A	Teen Conversation Board	31
January	1/1-1/31	N/A	Teen MLK Sheets	8
			Teen Special Prize Activity	
January	1/1-1/31	N/A	Sheets	2
			TOTAL YOUTH PRGMS	202

*CBP = Program was cancelled by the provider/partner.

Director's Report February Trustee Meeting on January 2025



YR OVER YR YOUTH PROGRAMMING: Likely difference in tracking

YR	Number	Total Attendees	
Jan '24	15		27
Jan '25	28		207

Reference Questions

Month	In-Person	Phone
January 2025	11	1

Volunteer Activities for January 2025

Prepared by Delores Sanders

In January, we welcomed one returning volunteer.

Larenzo Semien completed 9 community service hours working in the Teen Department for four weeks. He is also responsible for placing damage or issue slips in books.

Outreach for January 2025

Prepared by Rebecca Booker

Social Worker Support Services

Interactions	# of People Served
Passive Interactions	39
Active Interactions	22
TOTAL	61

Riales Little Free Pantry Distribution: 216 donations Riales Little Free Pantry Received: 126 donations



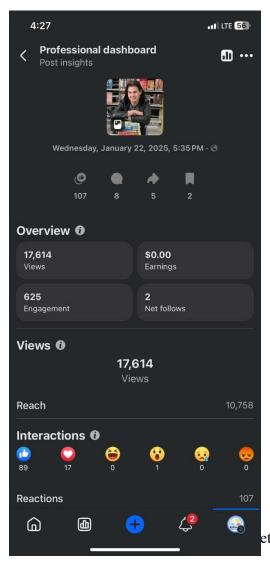
Social Media Report

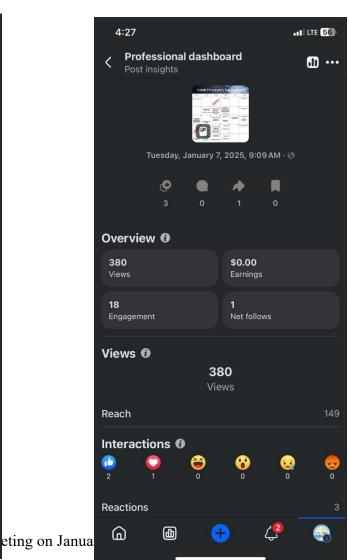
January 2025

	Followers as of 1/31/2025	New	Posts (Input)	Reach (Output)	Engagements
Facebook	1033	10	11	11.3K	136
Instagram	387	7	11	197	50

Top Posts

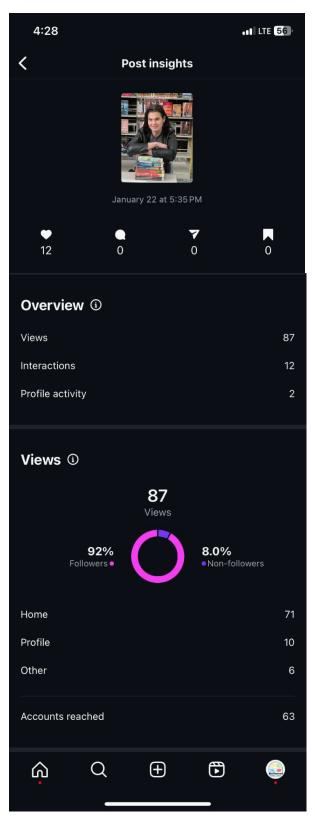
Facebook	Reach	Likes/Reactions	Comments	Shares	Views	Interactions
1. Shelfie Day	10.8k	5	1	5	17.6k	13
2. Upcoming Programs (calendar)	149	2	0	1	380	3
Total						
Instagram						
1.Shelfie Day	63	12	0	0	87	12
2. Muhammed Ali Birthday	58	4	0	0	96	4





Top Facebook Posts

Top Instagram Posts



Director's Report February Trustee Meeting on January 2025

4:29		, 11 LTE 55				
<	Reel insights	S				
	Celebrate the champ! Heppy buckday!	Ali, on his birthday 0:05 0 0				
Overview (1)						
Views		96				
Watch time Interactions		3m 42s 4				
Profile activity		4				
Profile activity		U				
4:30		•11 LTE 55				
<	Reel insights	6				
Views ③ 96 Views 34.8% Followers 65.2% • Non-followers						
Accounts reached		58				
Watch time @)	3m 42s				
Average watch time		3sec				
View rate past first 3 seconds						

All Followers Non-followers